


802-862-6880 www.donahueassociatesvt.com





SUMMARY

Available Suites

Building A-9,297 SF Building B-1,616 SF Building C

Suite 110 : 2,000 SF Suite 170: 2,345 SF Building D

Suite 110-1,485 SF

Suite 140-567 SF

Overview: Maple Tree Place is favorably positioned in the market and includes an attractive mix of dining, shopping, and entertaining with a state-of-the-art movie complex and family-friendly events. With a strong mix of retailers including the Christmas Tree Shops, Shaw's, Best Buy, Ulta, and Dick's Sporting Goods, Maple Tree Place continues to attract an audience from both local and neighboring areas.

Lease Price: TBD

Other Tenants Include: Christmas Tree Shops, Dicks Sporting Goods, Best Buy, Ulta, Carter's, Shaw's, Majestic 10, Old Navy, Chili's, Staples, & many more!

Parking: Ample on-site parking

Zoning: Taft Corners Zoning District - approved uses include, but are not limited to, Retail, General Office, Medical Office, Family/Child Care, Arts, Entertainment, and Recreation.

CONTACT US

Donahue & Associates (802) 862–6880 www.donahuessociatesvt.com



Steve Donahue Steve@donahueassociatesvt.com



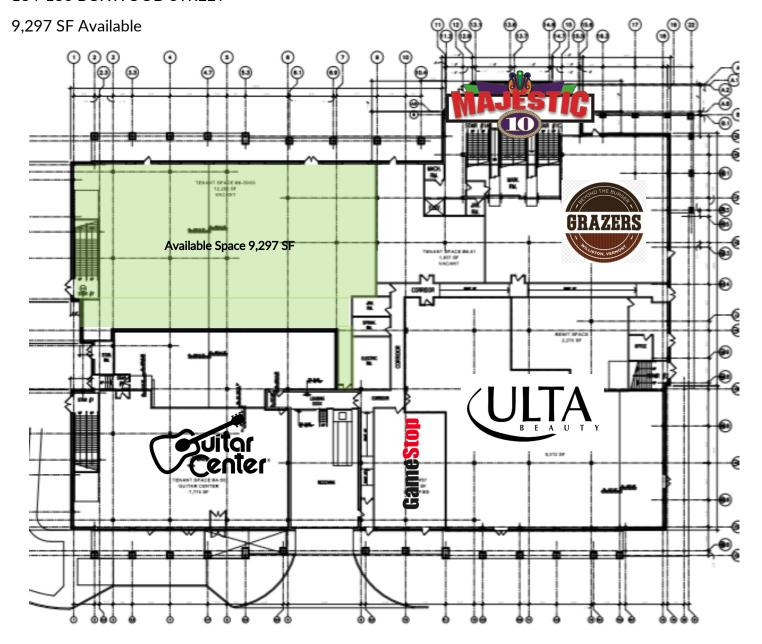
Meg McGovern
Meg@donahueassociatesvt.com



BUILDING A FLOOR PLAN

BUILDING A

184-186 BOXWOOD STREET



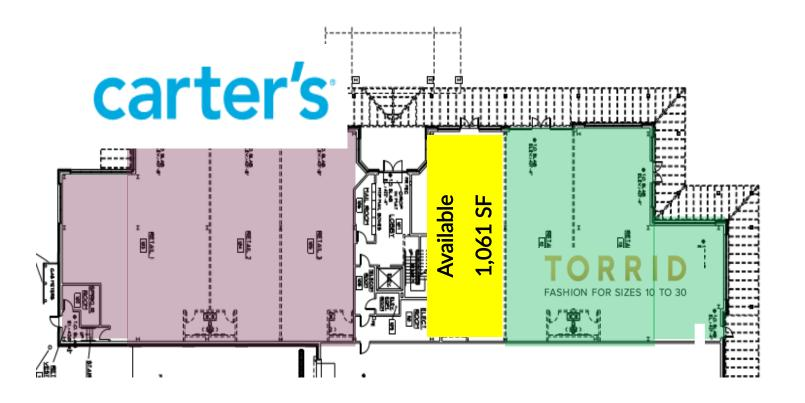


BUILDING B FLOOR PLAN

BUILDING B

16 WALNUT WALKWAY

1,616 SF Available





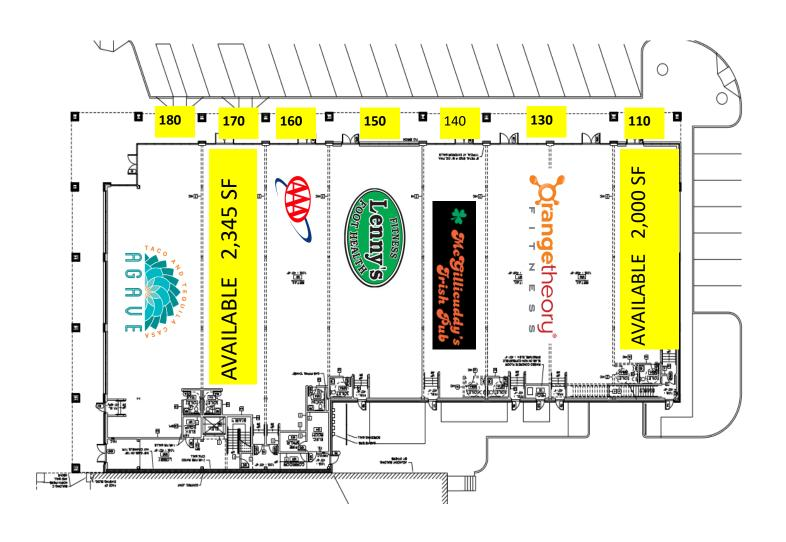
BUILDING C FLOOR PLAN

BUILDING C

28 WALNUT STREET

Suite 110-2,000 SF

Suite 170-2,345 SF





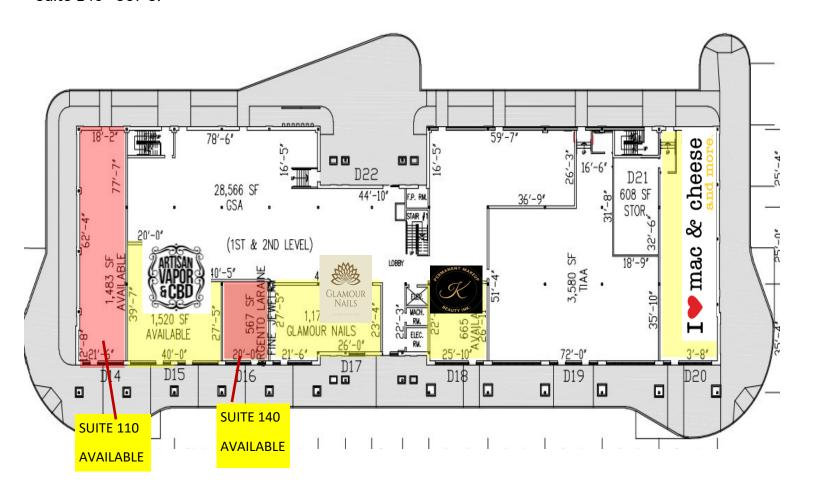
BUILDING D FLOOR PLAN

BUILDING D

166 SYCAMORE STREET

Suite 110-1,483 SF

Suite 140-567 SF





CENTER PHOTOS













CURRENT TENANTS

























ONGHORN TEAKHOUSE







I♥mac & cheese











and more.