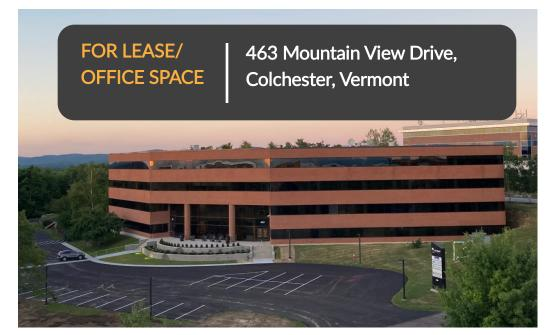


802-862-6880 www.donahueassociatesvt.com



#### **SUMMARY**

#### **Available Suites:**

**1st Floor** - 2,270 SF and 7,503 SF. Large open office spaces with lots of natural light and ability to custom design.

**2nd Floor**—1,602 SF -2,500 SF. Open office with light from three sides. Design build the space of your dreams.

**3rd floor**— Up to 4,000 square feet with long wall of windows and potential to custom design a space for your business.

**4th Floor**—One suite available: 4,694 SF. Perimeter office, large open flex space and views in multiple directions.

**Overview:** Multi-tenant office building in The Park at Water Tower Hill . An ever changing view of the Adirondacks, Lake Champlain, and downtown Burlington.

**Lease Price:** \$15-16.50/SF NNN (est. \$6.94/SF) plus Utilities (estimated \$2.50/SF)

Parking: Ample on-site

**Zoning:** COM—Office Building. Approved uses include, but are not limited to, general office, research/lab facility, medical office, personal or business services.

#### **Current Tenants:**













#### **CONTACT US**

# **Donahue & Associates** (802) 862 -6880 www.donahuessociatesvt.com





463 Mountain View Drive, Colchester, VT 05408

### FLOOR PLAN-1st



#### First Floor

7,503 SF



463 Mountain View Drive, Colchester, VT 05408

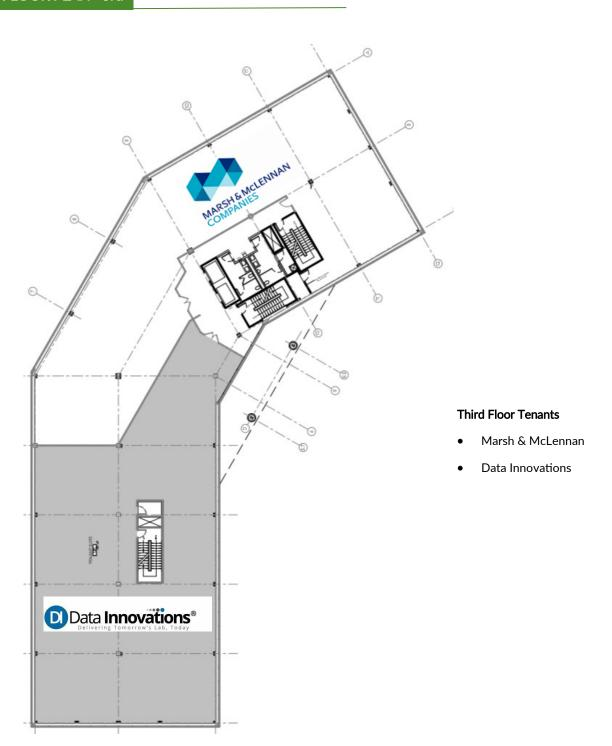
FLOOR PLAN—2nd





463 Mountain View Drive, Colchester, VT 05408

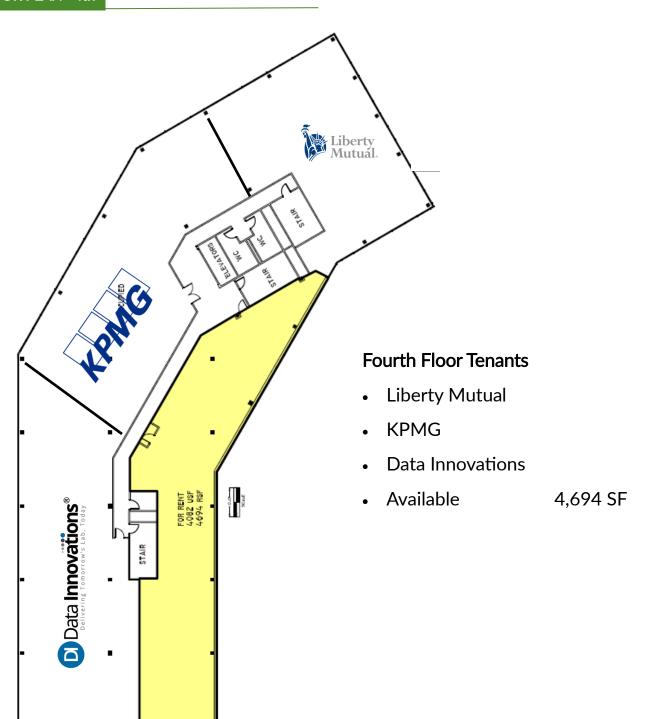
FLOOR PLAN—3rd





463 Mountain View Drive, Colchester, VT 05408


FLOOR PLAN-4th





463 Mountain View Drive, Colchester, VT 05408

**PHOTOS** 











463 Mountain View Drive, Colchester, VT 05408

MAP

