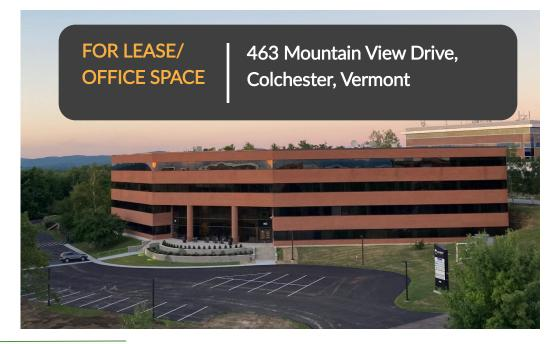


802-862-6880 www.donahueassociatesvt.com



SUMMARY

OVERVIEW: Multi-tenant Class A office building in The Park at Water Tower Hill. This property features an everchanging view of the Adirondacks, Lake Champlain, and downtown Burlington. 463 Mountain View boasts an onsite health club, outdoor deck and seating, lockers, and showers as well as close proximity to BTV International Airport and easy access immediately off Exit 16, I-89.

First Floor Suite - 2,800 SF

This light filled first floor suite is ready to be customized to your specific needs. With in-house construction and on-site property management, your exact specifications will be beautifully prepared. Allow 45-60 days from lease execution for completion of your custom office space.

Lease Rate: Market Price/SF NNN

4th Floor Suite - 3,555+/- SF

This light filled fourth floor suite is ready to be customized to your specific needs. As with the first floor suite, construction and property management are provided in-house. Allow 45-60 days from lease execution for completion of your custom office space.

Lease Rate: Market Price/SF NNN

Parking: Ample on-site

Zoning: COM—Office Building. Approved uses include, but are not limited to, general office, research/lab facility, medical office, personal or business services.

Current Tenants:













CONTACT US

Donahue & Associates (802) 862 -6880 www.donahuessociatesvt.com





463 Mountain View Drive, Colchester, VT 05408

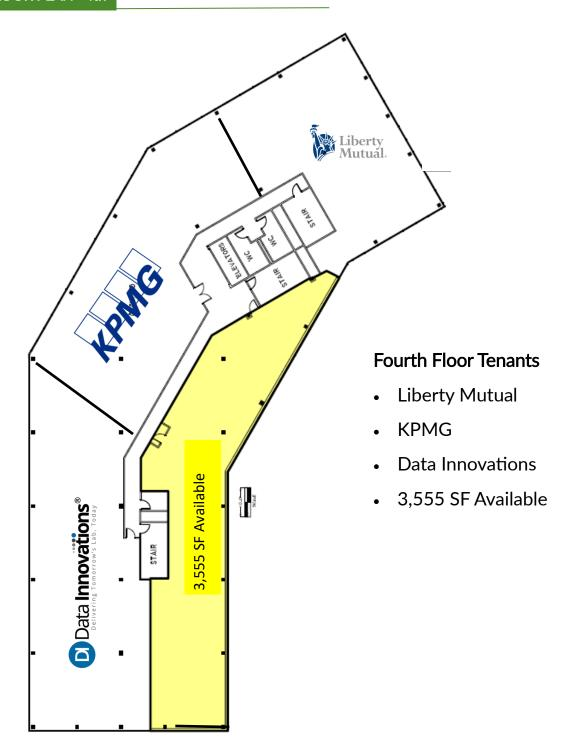
FLOOR PLAN-1st





463 Mountain View Drive, Colchester, VT 05408


FLOOR PLAN-4th





463 Mountain View Drive, Colchester, VT 05408

PHOTOS











463 Mountain View Drive, Colchester, VT 05408

MAP

